
Product Data





Wireless Expansion Modules for MAC motors. Type MACOO-FZ4 (IEEE 802.15.4) and MACOO-FZ4-ZB (ZigBee)



A range of integrated AC servo motors makes JVL a world leader within motion control. The numerous features of these motors include a modular concept that makes it extremely easy to adapt the motors to a very wide range of applications.

The new wireless MAC00-FZ4 module is based on the established IEEE 802.15.4 standard with a special high-speed serial communications and the option to implement other protocols, like ZigBee, on top to realize true mesh networking at low transmission power.

The module makes it possible to have a fast direct point-to-point connection to the motor and to switch between a large number of motors. Used in this way, the module effectively replaces a serial cable.

Another way to use the same module is as a node in a larger network, which will require some software work, but can be used to build very large and robust mesh networks, with automatic route discovery and self-healing characteristics.

The master PC or other device must use a small interface module running the same proprietary protocol. This can be supplied with a ready-to-use USB adapter or a serial adapter. Very low power consumption is possible for battery operated master equipment like a remote control.

The module is otherwise nearly identical to the MACOO-Rx modules with a built-in nanoPLC and a set of digital input and output signals to control local logic.

Applications:

- Positioning of axes
- Supervision of motor
- Parameter setup

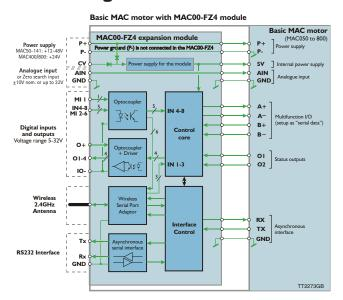
Function:

- The solution gives full access to all functions and registers in the MAC motor
- Baud rates of 9600, 19200, 38400 or 57600 with the MAC400 and MAC800. Fixed baudrate of 19200 with the MAC050 to MAC141
- Wireless control of the motor.
- Local intelligence for multipurpose control
- 4 inputs and 4 outputs
- Programmable via wireless control with MacTalk
- Uses the worldwide 2.4GHz frequency band.

LD0088-01GB Date: 6-5-09



Block Diagram



Pin Connections

"PWR" Power input. M12 – 5 pin male connector		
Signal name	Description	Pin no.
P+	Main supply+12-48VDC.	1
P+	Main supply+12-48VDC	2
P-	Main supply ground	3
CV	Control voltage	4
P-	Main supply ground	5
"IO1" Basic I/O's. M12-8pin male connector		
Signal name	Description	Pin no.
MI1	Mirror input I1	1
IN4/MI2	Digital input 4 and Mirror I2	2
IN5/MI3	Digital input 5 and Mirror I3	3
IN6/MI4	Digital input 4 and Mirror I4	4
01	Digital output 1 - PNP output	5
02	Digital output 2 - PNP output	6
0+	Output supply +5-32VDC. used for 01-4.	7
10-	I/O ground. Used for IN4-8, MI1-MI4 and O1-4	8
"102" - Exten	ded I/O's. M12 - 8pin female conn	ector
Signal name	Description	Pin no.
IN7/MI5	Mirrored input A	1
RS232: Tx	RS232 Transmit	2
RS232: Rx	RS232 Receive	3
GND	Ground for AIN. This ground is	4
	shared with the main ground	
03	Digital output 3 - PNP output	5
04	Digital output 4 - PNP output	6
AIN	Analog input +/-10V (also used for zero search sensor)	7
IN8/MI6	Digital input 8 and Mirror I6	8

Accessories



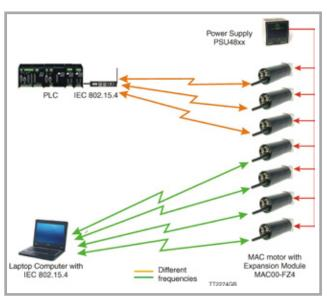
MA0006: Antenna stand for relocation with 1m cable.



MA0002: 70mm antenna on 3m cable.



MA0004: Antenna, rugged stub. 1pcs. delivered together with the module



Example of simultaneous communications to two groups of MACOO-FZ4 enabled motors from a PLC and a PC using two different radio channels. With the standard software, one motor in each group is connected to its master controller at any time. With expanded software, all motors in a group can be addressed simultaneously.

Specifications

Uses the IEEE 802.15.4 low-rate standard with a proprietary protocol to obtain fast and reliable communications. Uses one of 16 selectable radio channels in the 2450 MHz band.

Infrastructure modes:

Point-to-point, switchable with AT-commands. Mesh networking with additional software work.

Wireless range:

Up to 400 meters with good antennas and line-of-sight.

Security:

Data can be encrypted using AES-128 as described in the 802.15.2 specification.

Baud rates:

9600, 19200, 38400, 57600 baud when used with MAC400

19200 baud when used with the MAC050 to MAC141 range of motors

Antenna connection:

SMA.

Additional features:

Can be configured over-the-air.



JVL Industri Elektronik A/S Blokken 42

DK-3460 Birkerød, Denmark

Tel: +45 4582 4440 Fax: +45 4582 5550

E-mail: jvl@jvl.dk www.jvl.dk





ELECTROMATE